

Disclaimer and forward-looking statements

This communication including the accompanying oral presentation contains certain forward-looking statements, including, without limitation, statements containing the words "believes", "anticipates", "expects", supposes", "considers" and words of similar import or which can be identified as discussions of strategy, plans or intentions. Such forward-looking statements are based on current expectations and belief of company management, which are subject to numerous risks and uncertainties, which may cause the actual results, financial condition, performance, or achievements of Basilea, or the industry, to be materially different from any future results, performance or achievements expressed or implied by such forward-looking statements. Such factors include, among others, the following: the uncertainty of pre-clinical and clinical trials of potential products, limited supplies, future capital needs and the uncertainty of additional funding, compliance with ongoing regulatory obligations and the need for regulatory approval of the company's operations and potential products, dependence on licenses, patents and proprietary technology as well as key suppliers and other third parties, including in preclinical and clinical trials, acceptance of Company's products by the market in case they obtained regulatory approval, competition from other biotechnology, chemical and pharmaceutical companies, attraction and retention of skilled employees and dependence on key personnel, early stage of sales and marketing structure and dependence on partners for commercialization of products, limited manufacturing resources, management's discretion as to use of proceeds, risks of product liability and limitations on insurance, uncertainties relating to public health care policies, adverse changes in governmental rules and fiscal policies, changes in foreign currency and other factors referenced in this communication. Given these uncertainties, prospective investors are cautioned not to place undue reliance on such forward-looking statements. The company disclaims any obligation to update any such forward-looking statements to reflect future events or developments, except as required by applicable law.



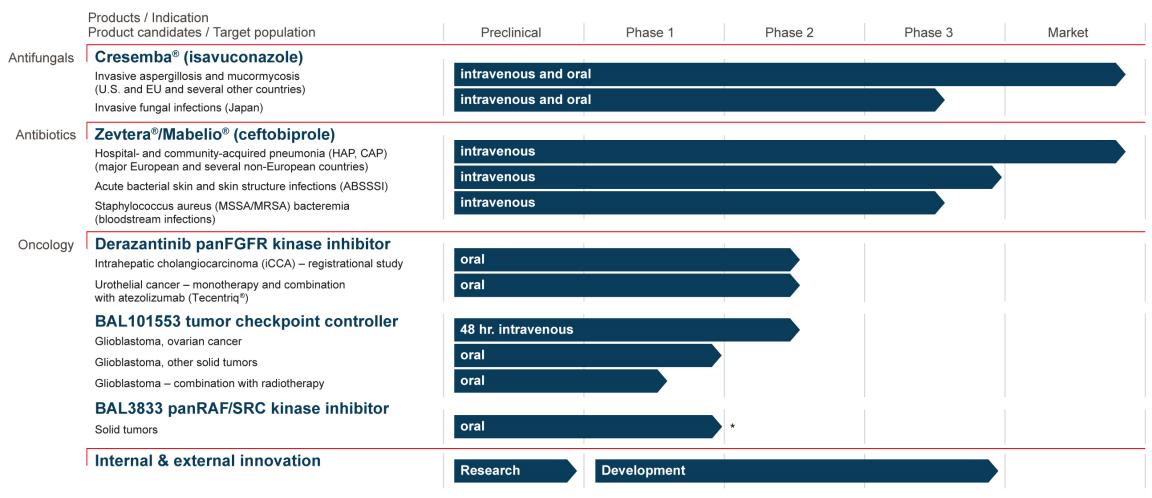
Basilea at a glance

- Revenue-generating, commercial-stage biotech company with solid cash position (HY2019 ~CHF 178mn)
- Focused in the areas of oncology, hospital antifungals and hospital antibiotics
- Two marketed anti-infective brands (Cresemba[®] and Zevtera[®]) and three oncology drug candidates in development
- Potential for sustainable growth and value generation based on increasing revenues and selective investments into internal and external innovation
- Founded in 2000
- Listed on the SIX Swiss Stock Exchange (SIX: BSLN)
- Based in life sciences hub Basel (Switzerland)





Potential for sustainable growth and value creation based on commercialized products and innovative pipeline



^{*} pre-clinical reformulation activities ongoing.



Established strong partnerships to fully exploit commercial potential of Cresemba[®] and Zevtera[®]

License partners

- Pfizer
 Europe (ex. Nordics), China, Asia-Pacific,
 Russia, Turkey and Israel (Cresemba)
- AstellasU.S. (Cresemba)
- Asahi Kasei Pharma
 Japan (Cresemba)
- CR GosunChina (Zevtera)

Distribution partners

- Correvio
 Europe (ex. Nordics), Israel (Zevtera)
- Hikma
 MENA region (Cresemba and Zevtera)
- Grupo Biotoscana
 LatAm (Cresemba and Zevtera)
- Unimedic
 Nordics (Cresemba and Zevtera)
- Avir
 Canada (Cresemba and Zevtera)



>100 countries covered by partnerships

Ongoing participation

- Double-digit royalties on sales by license partners
- Participation in sales of distribution partners through transfer price
- ~USD 245mn upfront and milestone payments received
- USD 1.1bn in potential milestones remaining





Antifungal

Cresemba® (isavuconazole)

Invasive mold infections



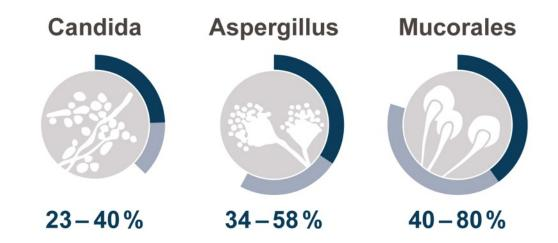




Invasive fungal infections — An area of continued high unmet medical need

- Severe, potentially life-threatening infections mainly affecting immunocompromised patients
- An important cause of morbidity and mortality in cancer patients undergoing intensive chemotherapy regimens
- Rising number of immunocompromised patients (cancer and transplantations) driving therapeutic demand
- Mucorales infections on the rise doubled from 2000 to 2013
- Limitations of current therapies (spectrum of activity, toxicity, effective plasma levels) drive the need for new agents

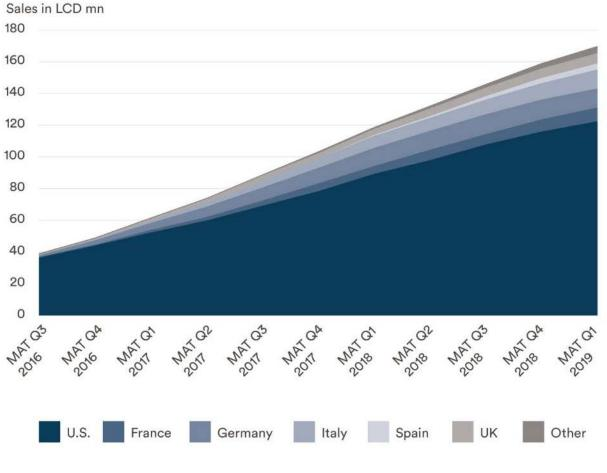
Mortality rates for invasive fungal infections**





^{**}Kullberg/Arendrup *N Engl J Med* 2015, Baddley *Clin Infect Dis* 2010, Roden *Clin Infect Dis* 2005, Greenberg *Curr Opin Infect Dis* 2004

Cresemba® continues strong sales uptake



Approx. USD 170mn in-market sales in MAT Q1 2019

LCD: USD corrected for currency fluctuations; MAT: Moving annual total; Source: IQVIA, March 2019



Sales of best-in-class antifungals* by product

USD 3bn sales (MAT Q1 2019)

MAT: Moving annual total; Sales figures in USD, corrected for currency fluctuations; Source: IQVIA, March 2019

^{*} Best-in-class antifungals: isavuconazole, posaconazole, voriconazole, AmBisome, anidulafungin, caspofungin, micafungin



Ambisome 15 % Posaconazole USD 434 mn 25 % USD 738 mn Anidulafungin 5% Isavuconazole USD 158 mn 6% **USD** 168 mn Micafungin 11 % USD 332 mn Voriconazole 23 % USD 688 mn Caspofungin 15 % USD 461 mn **VFEND (VORICONAZOLE)** 2014 worldwide peak sales approx. USD 900 mn

Cresemba® — Differentiated by spectrum, safety and tolerability

- Broad spectrum of activity against molds, including emerging molds (mucorales)
- Consistent plasma levels
- Statistically fewer drug-related adverse events and treatment-emergent adverse events (liver, skin, eye) in invasive aspergillosis patients vs. voriconazole in SECURE phase 3 study
- Can be administered in patients with renal impairment

- Manageable drug-drug interaction profile
- Once daily maintenance dose, i.v./oral treatment
- ECIL-6 guideline: Cresemba recommended for the first-line treatment of invasive aspergillosis in leukemia and hematopoietic stem cell transplant patients. ECIL states that isavuconazole is as effective as voriconazole with a better safety profile.



Antibacterial

Zevtera®/Mabelio® (ceftobiprole)

Hospital*- and community-acquired pneumonia



* HAP (excluding VAP)



Zevtera®/Mabelio® — A fastacting hospital antibiotic with activity against a broad range of bacteria

- Broad-spectrum anti-MRSA cephalosporin (including Gram-negative bacteria)
- Rapid bactericidal activity
- Potential to replace antibiotic combinations
- Early improvement in HAP, particularly in patients with MRSA, and CAP, including high-risk patients
- Cephalosporin class safety profile
- Marketed in selected countries in Europe, Latin
 America and the MENA-region as well in Canada

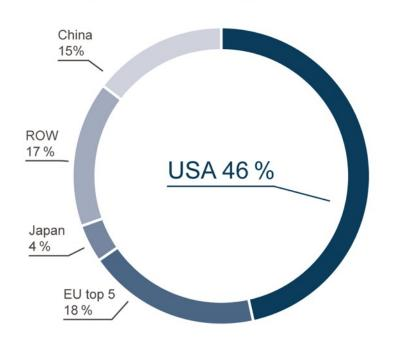
Approved in major European countries & several non-European countries for both hospital-acquired pneumonia (HAP), excluding ventilator-associated pneumonia (VAP), and community-acquired pneumonia (CAP). Not approved in the U.S.



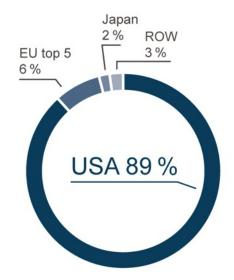


Anti-MRSA hospital antibiotics market — A USD 3.1bn market with the U.S. being the most important region

Global anti-MRSA hospital antibiotics sales* USD 3.1bn (MAT Q1 2019)



Daptomycin sales by region 2015 (before LOE)



Ceftaroline sales by region (MAT Q1 2019)



^{*} Vancomycin, linezolid, teicoplanin, daptomycin, tigecycline, telavancin, ceftaroline, dalbavancin, oritavancin and tedizolid MRSA: Methicillin-resistant Staphylococcus aureus; LOE: Loss of exclusivity; ROW: Rest of world MAT: Moving annual total; Sales figures in USD, corrected for currency fluctuations; Source: IQVIA, March 2019



Two phase 3 studies are required to gain U.S. regulatory approval for ceftobiprole

- Two cross-supportive studies under FDA Special Protocol Assessment (SPA)
- Acute Bacterial Skin and Skin Structure Infections (successfully completed)¹



Staphylococcus aureus bacteremia (ongoing, anticipated to report topline results in H2 2021)²



Partial funding of phase 3 program by BARDA (up to USD 128mn, ~70% of total program costs)



Qualified Infectious Disease Product (QIDP) designation extends U.S. market exclusivity to 10 years from approval



(basilea)

Ceftobiprole — positive topline phase 3 results reported in ABSSSI

Key topline study¹ results showing non-inferiority of ceftobiprole to vancomycin plus aztreonam for the primary and secondary endpoints

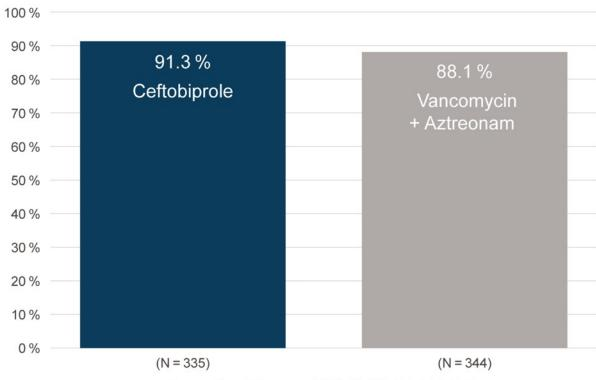


¹NCT03137173 ABSSSI: Acute bacterial skin and skin structure infections

basilea

Early clinical response at 48-72h after start of treatment (ITT population)

Patients with early clinical success at 48 – 72 hours (%)



Proportion difference (95% CI) (%): 3.3 (-1.2, 7.8)

ITT: intent-to-treat

Pre-defined limit of non-inferiority = lower limit of 95 % CI for difference > -10 %

Ceftobiprole — positive topline phase 3 results reported in ABSSSI

Key topline study¹ results showing non-inferiority of ceftobiprole to vancomycin plus aztreonam for the primary and secondary endpoints

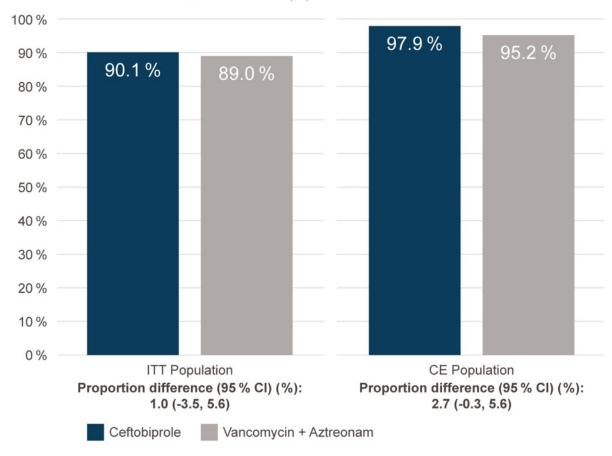


¹NCT03137173
ABSSSI: Acute bacterial skin and skin structure infections

(basilea)

Investigator-assessed clinical success at test-of-cure (TOC) 15-22 days after randomization (ITT, CE populations)

Patients with clinical success at the TOC visit (%)



CE: clinically evaluable; ITT: intent-to-treat

Oncology

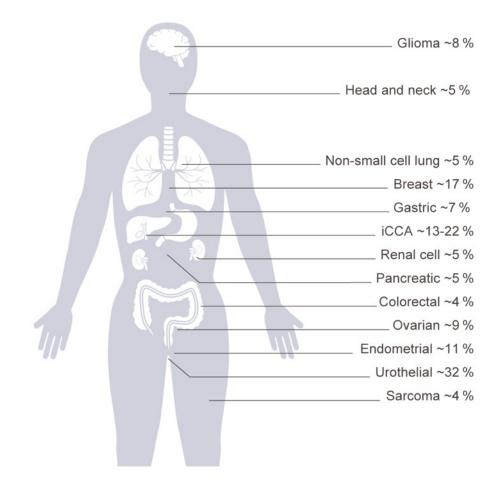
Derazantinib

FGFR-driven tumors



Derazantinib — Targeting FGFR-driven tumors as single agent and in combination with immunotherapy

- Small molecule, oral inhibitor of Fibroblast Growth Factor Receptor (FGFR) family of kinases, in-licensed from ArQule
 - panFGFR kinase inhibitor with strongest activity against FGFR1, 2 and 3
- Development strategy focused on achieving differentiation by leveraging unique properties of derazantinib
 - Kinase inhibition profile: exploring therapeutic potential of additional targets of derazantinib such as CSF1R (Colony-stimulating Factor 1 Receptor) kinase
 - Safety profile: exploring relevance for potential combination therapies
- Two clinical studies ongoing
 - Urothelial cancer phase 1/2 study: Monotherapy and in combination with immune-checkpoint inhibitor atezolizumab (Tecentriq®)
 - Intrahepatic cholangiocarcinoma (iCCA) registrational phase 2 study: Monotherapy in FGFR2 gene fusions and other FGFR2 genetic aberrations



Sources: Helsten et al., Clin Cancer Res 2016 (22), 257-267; FGRF2 fusions in iCCA: Graham et al. Hum Pathol 2014 (45), 1630-1638; Jain et al. JCO Precis Oncol 2018 (2) 1-12



FGFR-inhibitors show differences in kinase-inhibition profiles

FGFR-inhibitor compound (Sponsor)	Parameter	FGFR1	FGFR2	FGFR3	FGFR4	CSF1R (FMS)
Derazantinib (Basilea)	Ratio to FGFR2 activity	4	1	4	77	3
Pemigatinib (Incyte)	Ratio to FGFR2 activity	3	1	4	39	231
Erdafitinib (Janssen)	Ratio to FGFR2 activity	2	1	2	13	95
Rogaratinib (Bayer)	Ratio to FGFR2 activity	5	1	6	18	116
Infigratinib (QED)	Ratio to FGFR2 activity	2	1	2	47	86
Futibatinib (Taiho)	Ratio to FGFR2 activity	2	1	2	18	NA

Source: Basilea data on file



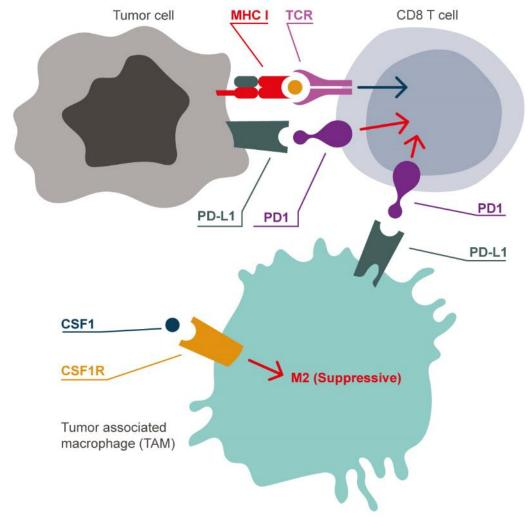
Potential therapeutic relevance of CSF1R-inhibition

- Derazantinib is active in inhibiting FGFR kinases and CSF1R (Colony-stimulating factor-1 receptor)
- CSF1R-inhibition may reprogram immunosuppressive tumor-infiltrating macrophages, restore T-cell activity and thereby improve the susceptibility to PD1/PD-L1 inhibitors¹
- Derazantinib may address several oncogenic mechanisms at the same time, i.e. inhibiting FGFR and making the tumor more susceptible to immunotherapy
- Basilea entered into a clinical supply agreement with Roche to study a combination of derazantinib and Roche's PD-L1blocking immune-checkpoint inhibitor atezolizumab (Tecentriq[®]) in patients with urothelial cancer

Sources:

basilea

Tumor microenvironmevent



² Graph adapted from: A. Ghasemzadeh et al. New Strategies in Bladder Cancer: A Second Coming for Immunotherapy. Clin Cancer Res. 2016;22(4):793-801

¹ X. Zheng et al. Redirecting tumor-associated macrophages to become tumoricidal effectors as a novel strategy for cancer therapy. Oncotarget. 2017;8(29):48436-48452

FGFR-inhibitors show differences in safety profiles

	Cholangiocarcinoma				Urothelial cancer		
	DZB ¹ (N=29)	INF ² (N=71)	FUT ³ (N=45)	PEM ⁴ (N=89)	PEM ⁵ (N=108)	ERD ⁶ * (N=99)	
Dosing regimen	300mg QD	125mg Q4W QD for 3w	16 mg, 20 mg or 24 mg QD	13.5mg Q3W QD for 2w	13.5mg Q3W QD for 2w	8 mg QD (titr. to 9mg)	
Most frequent AEs	Phosphorus ம் Dry mouth Nausea	Phosphorus û Fatigue Stomatitis	Phosphorus û Constipation AST↑	Phosphorus û Alopecia Diarrhoea	Diarrhoea Alopecia Constipation	Phosphorus仓 Stomatitis Dry mouth	
Blood phosphorus û [†]	76%	73%	80%	61%	31%	73%	
Fatigue [†] [G3]	41% [3%]	49% [4%]	NR	36% [4%]	32% [6%]	≥21% [≥2%]	
Alopecia [†]	28%	38%	NR	37%	NR	≥27%	
Dry eye/xerophthalmia [†]	21%	32%	NR	20%	NR	≥19%	
Central serous retinopathy	0%	NR	NR	NR	NR	21%	
ALT 企	31%	NR	31%	NR	NR	41% ⁷	
Hand-foot syndrome/PPE	0%	27%	22%	NR	NR	≥22%	
Nail events (drug-related)	<5%	NR	NR	NR	NR	52%	
Stomatitis	7%	45%	22%	30%	34%	≥55%	

Sources: 1 Mazzaferro et al., Br J Cancer 2018 and Basilea data on file; 2 Javle et al., ESMO 2018; 3 Meric-Bernstam et al, ESMO WC GI Cancer, 2018;

Abbreviations: DZB: derazantinib, INF: infigratinib (BJG398), FUT: futibatinib (TAS-120), PEM: pemigatinib (INCB54828), ERD: erdafitinib;

PPES: Palmar-plantar erythrodysesthesia; NR: not reported; QD: daily; Q3W/Q4W: every 3/4 weeks; w: weeks.

^{*} Drug-related events reported only; † assumed FGFR inhibitor class-effect



⁴ Hollebecque, et al., ESMO 2018; ⁵ Necchi, et al., ESMO 2018; ⁶ Siefker-Radtke et al., ASCO 2018; ⁷ Balversa[™] U.S. prescribing information (April 2019) based on reported laboratory abnormalities N=86 patients, regardless of causality.

Derazantinib — Multi-cohort phase 1/2 study in advanced urothelial cancer (FIDES-02)¹

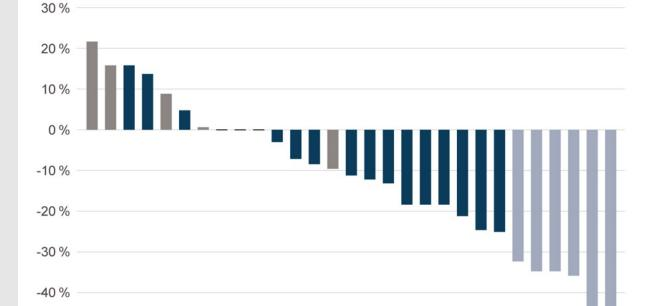
- Derazantinib as single agent and in combination with atezolizumab (Tecentriq®) in patients with advanced urothelial cancer testing positive for mutations or fusions of FGFR1, FGFR2 or FGFR3 genes
- The subgroup of patients with low PD-L1
 expression have limited clinical benefit from the
 treatment with PD1/PD-L1 inhibitors. This
 subgroup, however, shows frequent FGFR
 genomic abnormalities (mainly FGFR3 fusions)
- Derazantinib combined with PD1/PD-L1
 inhibitors may provide benefits related to multiple
 mechanisms (FGFR-inhibition, macrophage
 modulation, enhanced response to
 immunotherapy), in particular in the low PD-L1
 expression subgroup

- Across a total of four sub-studies, FIDES-02 potentially can enroll up to approximately 300 patients
- Patient cohorts in various treatment settings, including:
 - Post-chemotherapy/immunotherapy recurrence (second-and post second-line)
 - First-line platinum-ineligible
 - Resistance to prior FGFR-inhibitor treatment
- Study conducted in multiple centers in Asia-Pacific, Europe and North America
- Clinical supply agreement with Roche for the immune-checkpoint inhibitor atezolizumab (Tecentriq®)



Derazantinib — Established proof-of-concept in iCCA in phase 1/2a study

- Subgroup analysis of 29 patients with FGFR2-fusion positive iCCA:
 - Objective response rate of 21%
 - In 72% of patients, tumor response or disease stabilization for ≥16 weeks was achieved*
- Compares favorably to Standard-of-Care (SoC) chemotherapy (cross-trial comparison)
 - Objective Response Rate (ORR) 21% for derazantinib¹ versus <10% for SoC^{2, 3}
 - Progression-Free Survival (PFS) approx. 6 months¹
 versus 3 months for SoC^{2, 3}
- Manageable safety profile^{1, 4}



Sources: Mazzaferro et al. British Journal of Cancer 2018;

Best change of target lesion from baseline



-50 %

-60 %

¹ V. Mazzaferro et al. Derazantinib (ARQ 087) in advanced or inoperable FGFR2 gene fusion-positive intrahepatic cholangiocarcinoma. British Journal of Cancer 2018 ² A. Lamarca et al. Second-line chemotherapy in advanced biliary cancer: a systematic review. Annals of Oncology 2014 (25), 2328-2338; ³ L. Fornaro et al. Second-line chemotherapy in advanced biliary cancer progressed to first-line platinum-gemcitabine combination: a multicenter survey and pooled analysis with published data. Journal of Experimental & Clinical Cancer Research 2015 (34), 156 ⁴ K. P. Papadopoulos et al. A phase 1 study of ARQ 087, an oral pan-FGFR inhibitor in patients with advanced solid tumors. British Journal of Cancer 2017, 1-8

^{*} Mazzaferro et al. J Clin Oncol 2017;35 suppl: abstract 4017

Derazantinib — Potential for accelerated U.S. approval based on registrational phase 2 study in iCCA (FIDES-01)¹

Cohort 1: Patients with FGFR2 gene-fusion expressing iCCA (2nd line)

- Encouraging interim results reported early 2019, consistent with the earlier phase 1/2 data
- 21% ORR with six confirmed partial responses from 29 evaluable patients, 83% disease control rate
- Safety profile and tolerability of continuous dosing schedule confirmed
- Topline data expected mid-2020

Cohort 2: Patients with FGFR2 gene mutations or amplifications

- Started in June 2019
- Assessing the activity of derazantinib in a broader range of FGFR2-driven tumors
- Define the full therapeutic potential of derazantinib in iCCA with potential for differentiation
- Interim data expected H2 2020



Oncology

BAL101553

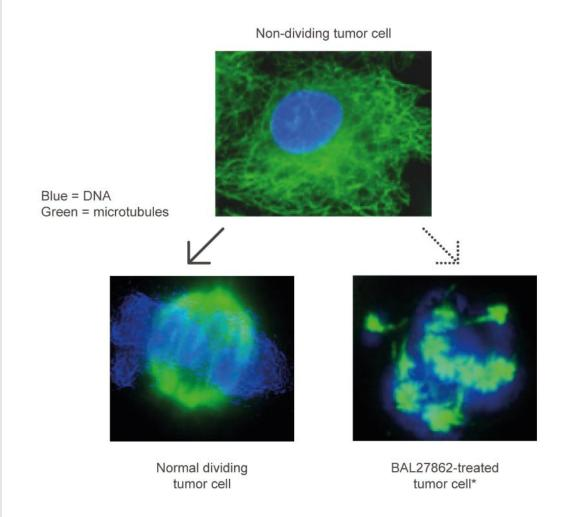
Glioblastoma and ovarian cancer





BAL101553 — Novel tumor checkpoint controller crossing the blood-brain barrier

- Novel compound inducing tumor cell death through spindle assembly checkpoint activation
- Destabilizing the microtubule scaffold through a novel target-binding site
- Targeting diverse tumor types resistant to standard therapeutic approaches
- Crosses the blood-brain barrier with potent activity in brain tumor models alone and in combination
- Flexible dosing potential, including daily oral dosing
- Comprehensive biomarker program to optimize patient and tumor selection





^{*} BAL101553 is a prodrug of BAL27862

BAL101553 — Three ongoing clinical studies

- Phase 2a expansion (weekly 48-hour i.v.) in patients with recurrent glioblastoma (GBM) or platinum-resistant ovarian cancer¹
 - Anticipated to complete around year-end 2019
- Phase 1 dose escalation (daily oral) in patients with recurrent glioblastoma²
 - Completed patient enrolment in August 2019

- Phase 1 study (daily oral) in combination with radiotherapy in patients with newly diagnosed glioblastoma in collaboration with the Adult Brain Tumor Consortium (ABTC)³
 - Anticipated to complete patient enrolment mid-2020



³ NCT03250299; the ABTC is funded by the U.S. National Cancer Institute (NCI)



¹ NCT02895360

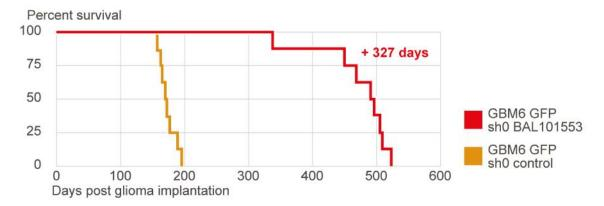
² NCT02490800

EB1 — A potential response-predictive clinical biomarker for BAL101553

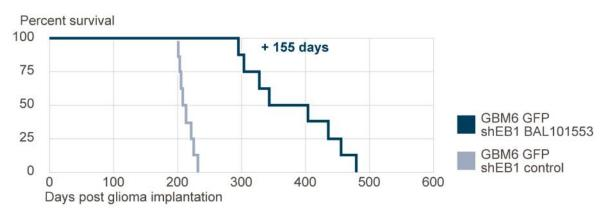
- EB1 (plus-end binding protein)¹ is located on the microtubules and involved in microtubule dynamics
- Predictive of response to BAL101553 in mouse models¹

Effect of BAL101553 on survival in mice with EB1-expressing or EB1 downregulated GBM

EB1-expressing GBM



EB1-downregulated GBM



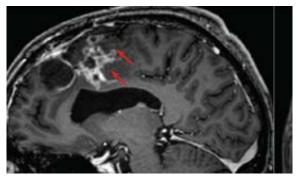
¹ Berges et al. Eur. J. Cancer 2018, 103,E61-62



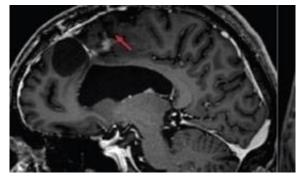
EB1 — A potential response-predictive clinical biomarker for BAL101553

- Strong EB1 staining was observed in a patient with an exceptional response to daily oral BAL101553 in the phase 1 dose-escalation study in recurrent GBM¹
 - Patient ongoing for > 15 months
 - ~70% reduction in GBM tumor size
- Potential utility of EB1 to support a biomarkerdriven clinical program is currently being assessed

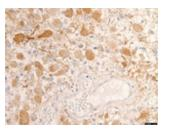
GBM tumor size reduction in an exceptional responder and EB1 staining of GBM tissue compared to non-responding patients



Baseline (May 2018)



Post Cycle 12 (April 2019)



Responder



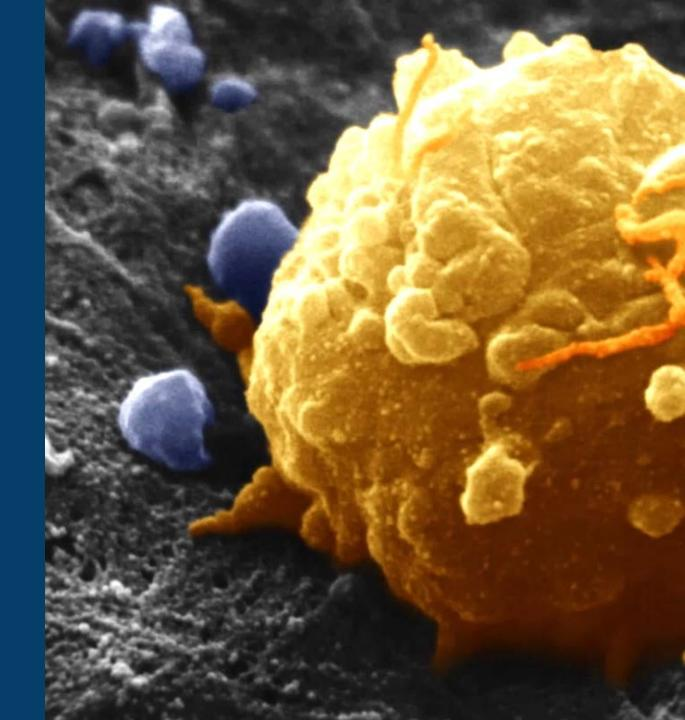
Non-responder





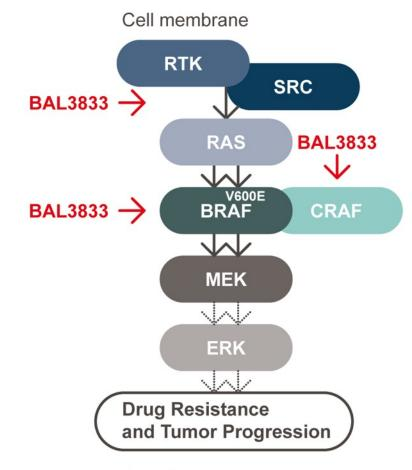
Oncology BAL3833

Melanoma and RAS-driven tumors



BAL3833 — panRAF/SRC kinase inhibitor

- In-licensed novel, oral, small molecule drug from consortium including the Wellcome Trust & Institute of Cancer Research (ICR)
- Resistance-reversal activity in BRAF/MEK inhibitorand immunotherapy-resistant melanoma models
- Potential in diverse non-melanoma tumor types:
 - RAS-driven tumors
 - Expanded biomarker program to aid tumor selection
- Phase 1 dose-escalation study completed¹
 - Broad dose range investigated, maximum tolerated dose (MTD) was not defined
 - Current formulation not continued based on pharmacokinetic profile
 - Conducting pre-clinical activities to explore alternative formulations



Cell changes in gene expression

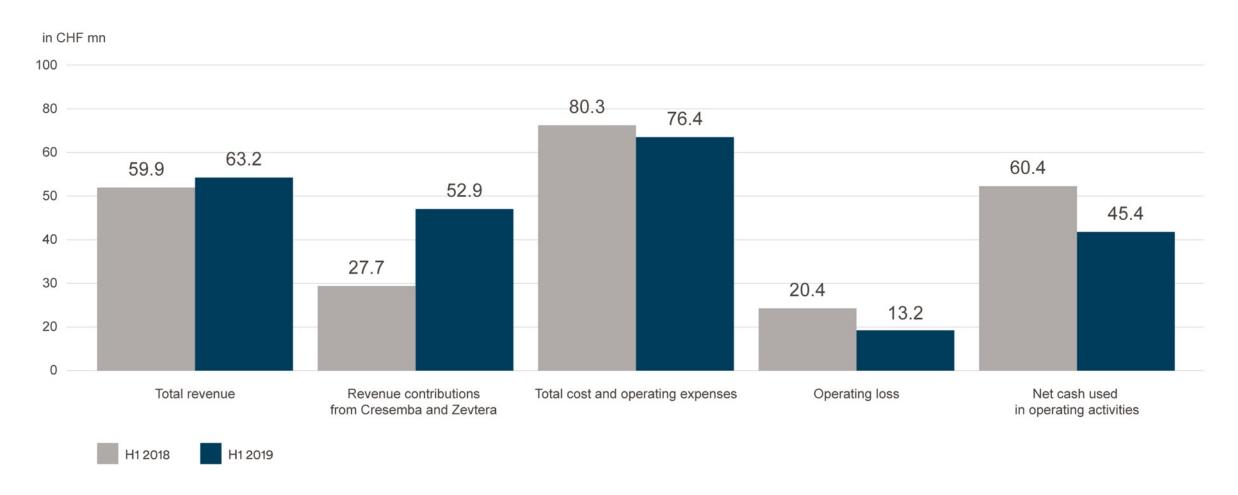


¹ NCT02437227



Financials

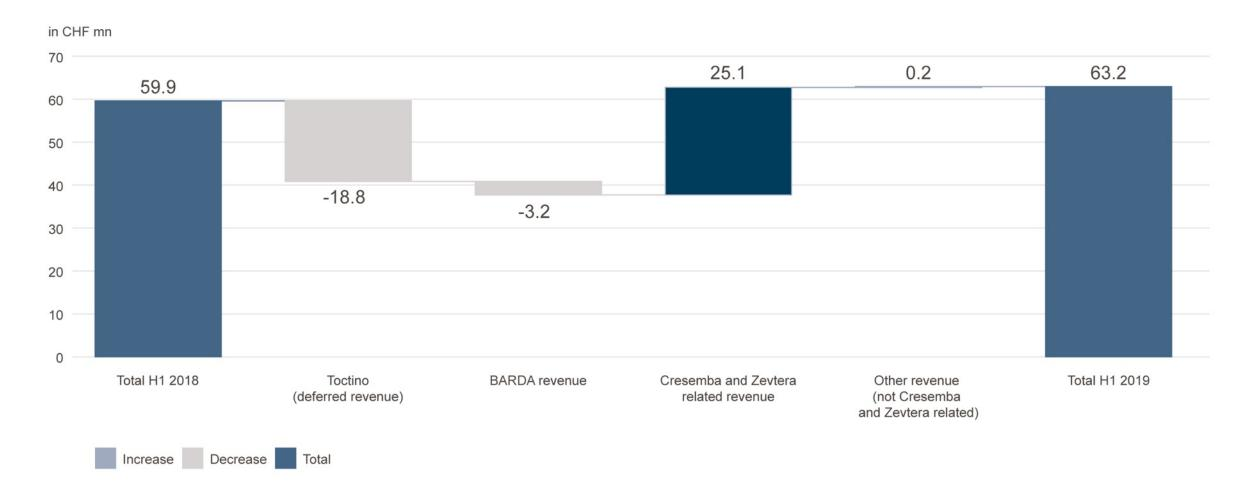
Financial summary H1 2019 and H1 2018



Note: Consolidated figures in conformity with U.S. GAAP; rounding applied consistently



Revenue H1 2019 versus H1 2018





Financial guidance 2019

In CHF mn	FY 2019 guidance	FY 2018 actuals	Y-o-Y change
Total revenue	128 – 133	132.6	-3% to +0%
thereof: Contributions Cresemba & Zevtera	105 – 110	82.0	+28% to +34%
Operating loss	22 – 27	24.1	-9% to +12%
Net operating cash consumption	60 – 65	79.2	-24% to -18%

Strong increase in Cresemba & Zevtera revenue contributions Y-o-Y, CHF mn





Focus 2019 and beyond

Cresemba® & Zevtera®/Mabelio® Increasing cash-generating revenues By the end of 2021, Cresemba to be on the market in >60 countries H1 2019 H2 2019 H1 2020

	H1 2019	H2 2019	H1 2020	H2 2020
Ceftobiprole		Positive topline results from phase 3 ABSSSI study		
Derazantinib	Positive interim results of √ phase 2 registrational study in iCCA FGFR2 fusions		Complete patient enrolment in phase 2 registrational study in iCCA FGFR2 fusions	Topline results from phase 2 registrational study in iCCA FGFR2 fusions
	Extend ongoing phase 2 iCCA study in other FGFR gene aberrations			Interim data from iCCA in other FGFR gene aberrations
	Clinical supply agreement with Roche in urothelial cancer	√ Start phase 1/2 study in urothelial cancer		Interim data from first cohort(s) in urothelial cancer
BAL101553		Complete patient enrolment in phase 1 study arm for recurrent glioblastoma (oral)	Full results from phase 1 study arm for recurrent glioblastoma (oral)	
		Complete phase 2a study in ovarian cancer and glioblastoma (48-hr. i.v.)		
				Complete patient enrolment in phase 1 study in newly diagnosed glioblastoma (oral)



© Basilea Pharmaceutica International Ltd. September 2019. All rights reserved. Grenzacherstrasse 487 — PO Box — 4005 Basel — Switzerland investor_relations@basilea.com — www.basilea.com